

Qatar Electricity and Water Company (QEWS)

- > Net profit decreased by 48.7% YoY to QR227mn (-55.4% QoQ) in 4Q2024 due to higher cost of sales, higher net finance charges and lower other income and interest income. For FY2024, net profit was down 8.7% to QR1,416mn.
- > Total revenue came in flat at QR733mn (-12.1% QoQ) in 4Q2024. For FY2024, total revenue was up 3.0% to QR2,999mn.
- > Gross profit decreased by 19.5% YoY to QR278mn (+8.6% QoQ) and the margin came at 38.0% (vs 47.2% in 4Q2023) in 4Q2024. For FY2024, gross profit was down 1.5% to QR994mn.
- > For 4Q2024, EPS came at QR0.21 vs. QR0.40 in 4Q2023. For FY2024, EPS came to QR1.29 vs. QR1.41 in FY2023.
- > **As of 5th Feb 2025, the stock has increased 1.9% YTD, Outperforming** the QSE Index, which was up by 0.8% YTD.

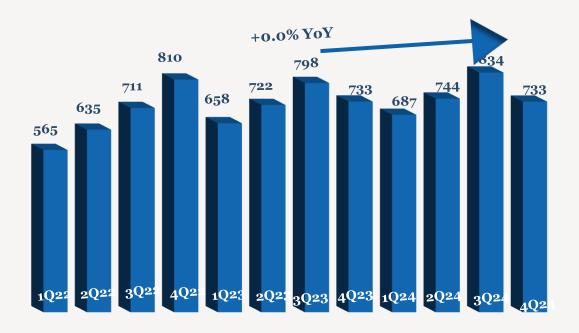
- > The stock is currently trading at a TTM P/E multiple of 12.4x. For now, we maintain our PT of QR 21.0/share and Accumulate rating.
- > The Board of Directors recommends a dividend of QR0.53 per share for the second half of the year, bringing the total dividend to QR0.78 per share during the year, or equivalent to 78% of the share's nominal value.

4Q/FY2024 Earnings Performance

	4Q2024	4Q2023	YoY	3Q2024	QoQ	FY2024	FY2023	YoY
Total Revenue	733	733	0.0%	834	-12.1%	2,999	2,911	3.0%
Gross Profit	278	346	-19.5%	256	8.6%	994	1,009	-1.5%
Gross Margin %	38.0%	47.2%		30.7%		33.2%	34.7%	
Operating Profit	275	419	-34.5%	315	-12.7%	1,205	1,396	-8.6%
Operating Margin %	37.5%	57.1%		37.7%		40.2%	48.0%	
Net Profit to Equity	227	442	-48.7%	509	-55.4%	1,416	1,551	-8.7%
Net Margin %	31.0%	60.3%		61.0%		47.2%	53.3%	
EPS (QR)	0.21	0.40	-48.7%	0.46	-55.4%	1.29	1.41	-8.7%

Note: Values are expressed in QR'mn unless explicitly stated

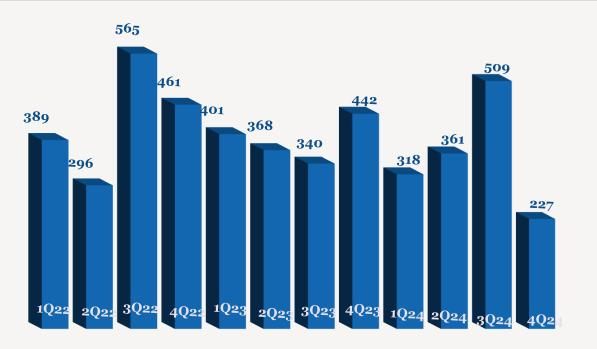
Quarterly Sales Trend (QRmn)



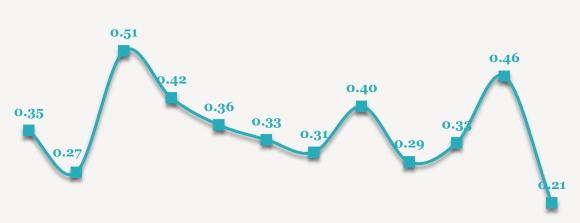
Quarterly Margin Trend



Quarterly Earnings Trend (QRmn)



EPS (QR) Trend



 $1Q^{22} \quad 2Q^{22} \quad 3Q^{22} \quad 4Q^{22} \quad 1Q^{23} \quad 2Q^{23} \quad 3Q^{23} \quad 4Q^{23} \quad 1Q^{24} \quad 2Q^{24} \quad 3Q^{24} \quad 4Q^{24}$

EPS



Contacts

QNB Financial Services Co. W.L.L. Contact Center: (+974)4476 6666 info@qnbfs.com.qa Doha, Qatar

Saugata Sarkar, CFA, CAIA Head of Research saugata.sarkar@qnbfs.com.qa

Shahan Keushgerian
Senior Research Analyst
shahan.keushgerian@qnbfs.com.qa

Phibion Makuwerere, CFA
Senior Research Analyst
phibion.makuwerere@qnbfs.com.qa

Roy Thomas Senior Research Analyst roy.thomas@qnbfs.com.qa

Dana Saif Al Sowaidi Research Analyst dana.alsowaidi@gnbfs.com.ga

Disclaimer and Copyright Notice: This publication has been prepared by QNB Financial Services Co. W.L.L. ("QNBFS") a wholly-owned subsidiary of Qatar National Bank (Q.P.S.C.). QNBFS is regulated by the Qatar Financial Markets Authority and the Qatar Exchange. Qatar National Bank (Q.P.S.C.) is regulated by the Qatar Central Bank. This publication expresses the views and opinions of QNBFS at a given time only. It is not an offer, promotion or recommendation to buy or sell securities or other investments, nor is it intended to constitute legal, tax, accounting, or financial advice. QNBFS accepts no liability whatsoever for any direct or indirect losses arising from use of this report. Any investment decision should depend on the individual circumstances of the investor and be based on specifically engaged investment advice. We therefore strongly advise potential investors to seek independent professional advice before making any investment decision. Although the information in this report has been obtained from sources that QNBFS believes to be reliable, we have not independently verified such information and it may not be accurate or complete. QNBFS does not make any representations or warranties as to the accuracy and completeness of the information it may contain, and declines any liability in that respect. For reports dealing with Technical Analysis, expressed opinions and/or recommendations may be different or contrary to the opinions/recommendations of QNBFS Fundamental Research as a result of depending solely on the historical technical data (price and volume). QNBFS reserves the right to amend the views and opinions expressed in this publication at any time. It may also express viewpoints or make investment decisions that differ significantly from, or even contradict, the views and opinions included in this report. This report may not be reproduced in whole or in part without permission from QNBFS.