

Mesaieed Petrochemical Holding Co. (MPHC)

- > Net profit decreased by 4.0% YoY to QR186mn (+22.4% QoQ) in 1Q2025 owing to a lower interest income.
- > The share of results from joint ventures increases by 7% YoY to QR166mn (+37.7% QoQ) in 1Q2025.
- > For 1Q2025, EPS came at QR0.015 vs. QR0.015 in 1Q2024.
- > **As of 29**th **April 2025, the stock has Decreased 5.3% YTD, Underperforming** the QSE Index, which was down by 2.3% YTD.

> The stock is currently trading at TTM P/E multiple of 24.9x, higher than its 1Y historical average of 24.1x.

1Q2025 Earnings Performance

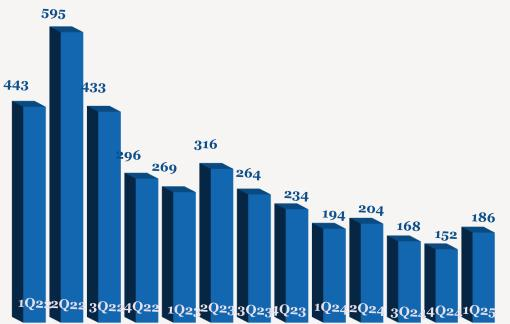
	1Q2025	1Q2024	YoY	4Q2024	QoQ
Share of results from joint ventures	166	156	7.0%	121	37.7%
Interest Income	20	39	-48.1%	35	-42.0%
Net Profit to Equity	186	194	-4.0%	152	22.4%
EPS	0.015	0.015	-4.0%	0.012	22.4%
Investment in Joint Ventures	14,265	13,973	2.1%	14,221	0.3%

Note: Values are expressed in QR'mn unless explicitly stated

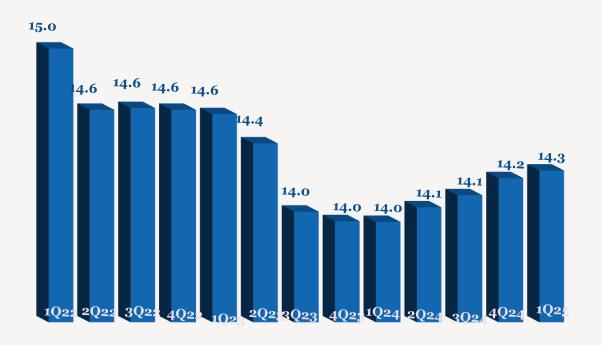
Quarterly Share of Results from Joint Ventures Trend (QRmn)



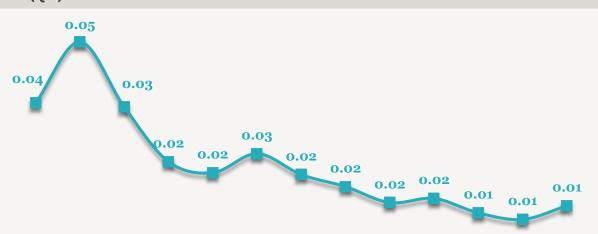
Quarterly Earnings Trend (QRmn)



Investment in Joint Ventures (QRbn)



EPS (QR) Trend



 $1Q22 \ 2Q22 \ 3Q22 \ 4Q22 \ 1Q23 \ 2Q23 \ 3Q23 \ 4Q23 \ 1Q24 \ 2Q24 \ 3Q24 \ 4Q24 \ 1Q25$

Earnings Flash Note

Contacts

QNB Financial Services Co. W.L.L. Contact Center: (+974)4476 6666 info@qnbfs.com.qa Doha, Qatar

Saugata Sarkar, CFA, CAIA Head of Research saugata.sarkar@qnbfs.com.qa

Shahan Keushgerian
Senior Research Analyst
shahan.keushgerian@qnbfs.com.qa

Phibion Makuwerere, CFA Senior Research Analyst phibion.makuwerere@qnbfs.com.qa

Roy Thomas Senior Research Analyst roy.thomas@qnbfs.com.qa

Dana Saif Al Sowaidi Research Analyst dana.alsowaidi@gnbfs.com.ga

Disclaimer and Copyright Notice: This publication has been prepared by QNB Financial Services Co. W.L.L. ("QNBFS") a wholly-owned subsidiary of Qatar National Bank (Q.P.S.C.). QNBFS is regulated by the Qatar Financial Markets Authority and the Qatar Exchange. Qatar National Bank (Q.P.S.C.) is regulated by the Qatar Central Bank. This publication expresses the views and opinions of QNBFS at a given time only. It is not an offer, promotion or recommendation to buy or sell securities or other investments, nor is it intended to constitute legal, tax, accounting, or financial advice. QNBFS accepts no liability whatsoever for any direct or indirect losses arising from use of this report. Any investment decision should depend on the individual circumstances of the investor and be based on specifically engaged investment advice. We therefore strongly advise potential investors to seek independent professional advice before making any investment decision. Although the information in this report has been obtained from sources that QNBFS believes to be reliable, we have not independently verified such information and it may not be accurate or complete. QNBFS does not make any representations or warranties as to the accuracy and completeness of the information it may contain, and declines any liability in that respect. For reports dealing with Technical Analysis, expressed opinions and/or recommendations may be different or contrary to the opinions/recommendations of QNBFS Fundamental Research as a result of depending solely on the historical technical data (price and volume). QNBFS reserves the right to amend the views and opinions expressed in this publication at any time. It may also express viewpoints or make investment decisions that differ significantly from, or even contradict, the views and opinions included in this report. This report may not be reproduced in whole or in part without permission from QNBFS.