

Earnings Flash Note Mekdam Holding Group 4Q 2024/FY 2024

## Mekdam Holding Group (MKDM)

CIAL SERVICES

- > Net profit decreased 1.1% YoY (+60.0% QoQ) to QR13mn in 4Q2024, driven by higher finance cost. For FY2024, net profit rose 7.3% to QR39mn.
- > Revenue fell 3.3% YoY to QR144mn (+13.1% QoQ) in 4Q2024. For FY2024 revenue grew by 6.3% to QR559mn.
- > Gross profit jumped 11.0% YoY to QR28mn (+30.1% QoQ) while the corresponding margin rose to 19.5% (+2.5ppts QoQ, +2.6% YoY) in 4Q2024. For FY2024, gross profit was up 8.1% to QR97mn.
- > Operating profit of QR20mn was up by 36.8% YoY (+112.4% QoQ) and the margin came at 13.8% (+4.0% YoY, +6.5ppts QoQ) in 4Q2024. For FY2024, operating profit rose 4.2% to QR49mn.
- > For 4Q2024, EPS came at QR0.098 vs. QR0.123 in 4Q2023. For FY2024, EPS came to QR0.288 vs. QR0.335 in FY2023.

- > As of 23<sup>rd</sup> Jan 2025, the stock has been flat YTD, Underperforming the QSE Index, which was up by 0.8% YTD.
- > The stock is currently trading at a TTM P/E multiple of 13.3x, higher than its 2Y historical average of 13.0x.
- > The Board of Directors decided to recommend to the General Assembly the distribution of dividends to shareholders in the form of bonus shares. Bonus shares will be distributed to shareholders at a ratio of 5 shares for every 27 shares (equivalent to approximately 0.185 bonus shares for each share held as of the General Assembly meeting date).

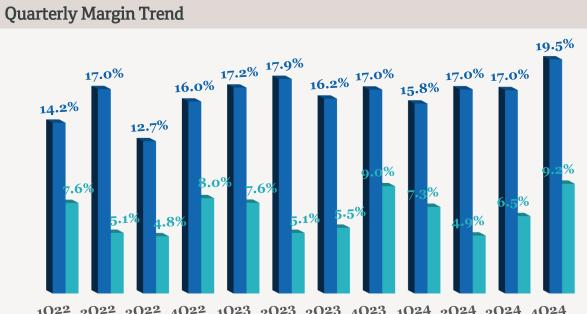
## 4Q/FY 2024 Earnings Performance

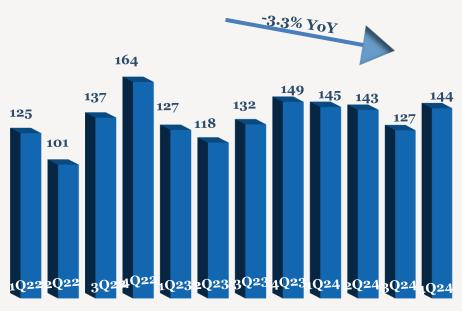
	4Q2024	4Q2023	YoY	3Q2024	QoQ	FY2024	FY2023	YoY
Revenue	144	149	-3.3%	127	13.1%	559	526	6.3%
Gross Profit	28	25	11.0%	22	30.1%	97	90	8.1%
Gross Margin %	19.5%	17.0%		17.0%		17.3%	17.0%	
Operating Profit	20	15	36.8%	9	112.4%	49	47	4.2%
Operating Margin %	13.8%	9.8%		7.3%		8.7%	8.9%	
Net Profit to Equity	13	13	-1.1%	8	60.0%	39	36	7.3%
Net Margin %	9.2%	9.0%		6.5%		6.96%	6.90%	
EPS (QR)	0.098	0.123	-20.7%	0.061	60.0%	0.288	0.335	-14.0%

Note: Values are expressed in QR'mn unless explicitly stated








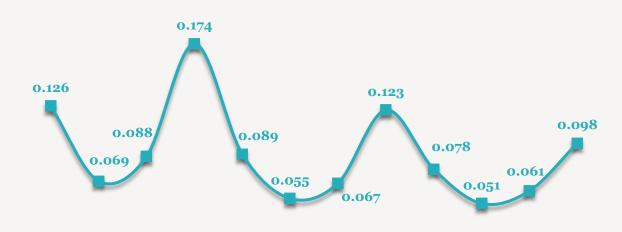


Quarterly Sales Trend (QRmn)

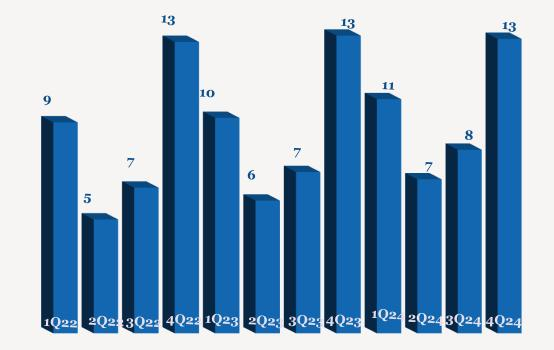
## FINANCIAL SERVICES



 $1Q22 \ 2Q22 \ 3Q22 \ 4Q22 \ 1Q23 \ 2Q23 \ 3Q23 \ 4Q23 \ 1Q24 \ 2Q24 \ 3Q24 \ 4Q24$ 



EPS (QR) Trend



Quarterly Earnings Trend (QRmn)

4Q2024/FY2024



## Contacts

QNB Financial Services Co. W.L.L. Contact Center: (+974)4476 6666 info@qnbfs.com.qa Doha, Qatar

Saugata Sarkar, CFA, CAIA Head of Research saugata.sarkar@qnbfs.com.qa

Shahan Keushgerian Senior Research Analyst <u>shahan.keushgerian@qnbfs.com.qa</u>

Phibion Makuwerere, CFA Senior Research Analyst phibion.makuwerere@qnbfs.com.qa

Roy Thomas Senior Research Analyst roy.thomas@qnbfs.com.qa

Dana Saif Al Sowaidi Research Analyst <u>dana.alsowaidi@qnbfs.com.qa</u>

Disclaimer and Copyright Notice: This publication has been prepared by QNB Financial Services Co. W.L.L. ("QNBFS") a wholly-owned subsidiary of Qatar National Bank (Q.P.S.C.). QNBFS is regulated by the Qatar Central Bank. This publication expresses the views and opinions of QNBFS at a given time only. It is not an offer, promotion or recommendation to buy or sell securities or other investments, nor is it intended to constitute legal, tax, accounting, or financial advice. QNBFS accepts no liability whatsoever for any direct or indirect losses arising from use of this report. Any investment decision should depend on the individual circumstances of the investor and be based on specifically engaged investment advice. We therefore strongly advise potential investors to seek independent professional advice before making any investment decision. Although the information in this report has been obtained from sources that QNBFS believes to be reliable, we have not independently verified such information and it may not be accurate or complete. QNBFS does not make any representations or warranties as to the accuracy and completeness of the information it may contain, and declines any liability in that respect. For reports dealing with Technical Analysis, expressed opinions and/or recommendations may be different or contrary to the opinions/recommendations of QNBFS Fundamental Research as a result of depending solely on the historical technical data (price and volume). QNBFS reserves the right to amend the views and opinions expressed in this publication at any time. It may also express viewpoints or make investment decisions that differ significantly from, or even contradict, the views and opinions included in this report. This report may not be reproduced in whole or in part without permission from QNBFS.

COPYRIGHT: No part of this document may be reproduced without the explicit written permission of QNBFS.