



# Estithmar Holding (IGRD)

- > Net profit grew by 52.0% YoY to QR69mn (-40.2% QoQ) in 4Q2024 primarily due to higher revenue. For FY2024, net profit was up 16.3% YoY to QR404mn.
- > **Revenue increased by 82.7% YoY to QR1,261mn (-3.7% QoQ)** in 4Q2024. For FY2024, revenue was up 44.4% YoY to QR4,216mn.
- > Gross profit rose 27.3% YoY to QR297mn (+7.9% QoQ) and margin came to 23.5% (-10.2ppts YoY; +2.5ppts QoQ) in 4Q2024. For FY2024, gross profit was up 26.7% YoY to QR1,015mn.
- > Operating profit was up 49.6% to QR127mn (-20.0% QoQ). For FY2024, operating profit grew 20.6% YoY to QR586mn.
- > For 4Q2024, EPS came at QR0.020 vs. QR0.013 in 4Q2023. For FY2024, EPS was 0.119 vs 0.102 in FY2023.

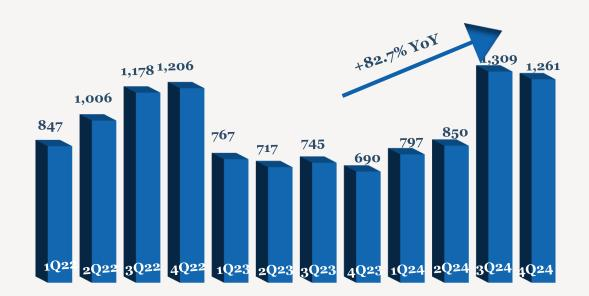
- > As of 13<sup>th</sup> Feb 2025, the stock has decreased 2.8% YTD, Underperforming the QSE Index, which was up by 0.4% YTD.
- > The stock is currently trading at a TTM P/E multiple of 15.2x, lower than its 3Y historical average of 17.6x. For now, we maintain our PT of QR2.17/share and Accumulate rating.
- > The Board Members recommended to the Ordinary General Assembly, proposal to distribute profits for the period ending December 31, 2024, at a rate of 10% of the company's capital. Accordingly, bonus shares will be distributed at a ratio of one (1) share for every ten (10) shares (equivalent to 0.1 shares per share).

#### 4Q/FY 2024 Earnings Performance

	4Q2024	4Q2023	YoY	3Q2024	QoQ	FY2024	FY2023	YoY
Revenue	1,261	690	82.7%	1,309	-3.7%	4,216	2,919	44.4%
Gross Profit	297	233	27.3%	275	7.9%	1,015	801	26.7%
Gross Margin %	23.5%	33.8%		21.0%		24.1%	27.4%	
Operating Profit	127	85	49.6%	159	-20.0%	586	486	20.6%
Operating Margin %	10.1%	12.3%		12.2%		13.9%	16.7%	
Net Profit to Equity	69	45	52.0%	115	-40.2%	404	348	16.3%
Net Margin %	5.4%	6.5%		8.8%		9.6%	11.9%	
EPS (QR)	0.020	0.013	52.0%	0.034	-40.2%	0.119	0.102	16.3%

Note: Values are expressed in QR'mn unless explicitly stated

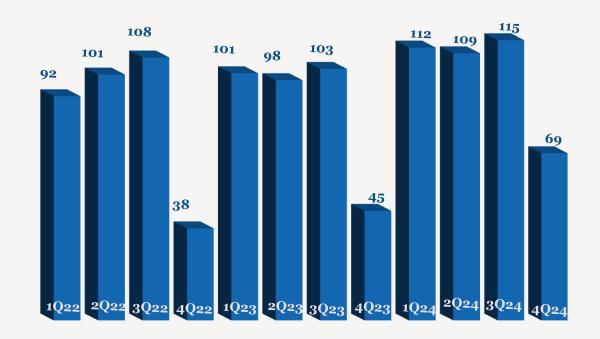
#### Quarterly Sales Trend (QRmn)



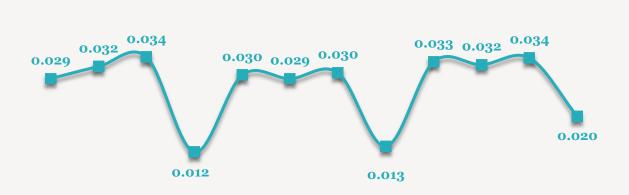
#### **Quarterly Margin Trend**



#### Quarterly Earnings Trend (QRmn)



#### EPS (QR) Trend



1Q22 2Q22 3Q22 4Q22 1Q23 2Q23 3Q23 4Q23 1Q24 2Q24 3Q24 4Q24 ----EPS



## Earnings Flash Note

## **Contacts**

QNB Financial Services Co. W.L.L. Contact Center: (+974)4476 6666 info@qnbfs.com.qa Doha, Qatar

Saugata Sarkar, CFA, CAIA Head of Research saugata.sarkar@qnbfs.com.qa

Shahan Keushgerian
Senior Research Analyst
<a href="mailto:shahan.keushgerian@qnbfs.com.qa">shahan.keushgerian@qnbfs.com.qa</a>

Phibion Makuwerere, CFA
Senior Research Analyst
<a href="mailto:phibion.makuwerere@qnbfs.com.qa">phibion.makuwerere@qnbfs.com.qa</a>

Roy Thomas Senior Research Analyst roy.thomas@qnbfs.com.qa

Dana Saif Al Sowaidi Research Analyst <u>dana.alsowaidi@qnbfs.com.qa</u>

Disclaimer and Copyright Notice: This publication has been prepared by QNB Financial Services Co. W.L.L. ("QNBFS") a wholly-owned subsidiary of Qatar National Bank (Q.P.S.C.). QNBFS is regulated by the Qatar Financial Markets Authority and the Qatar Exchange. Qatar National Bank (Q.P.S.C.) is regulated by the Qatar Central Bank. This publication expresses the views and opinions of QNBFS at a given time only. It is not an offer, promotion or recommendation to buy or sell securities or other investments, nor is it intended to constitute legal, tax, accounting, or financial advice. QNBFS accepts no liability whatsoever for any direct or indirect losses arising from use of this report. Any investment decision should depend on the individual circumstances of the investor and be based on specifically engaged investment advice. We therefore strongly advise potential investors to seek independent professional advice before making any investment decision. Although the information in this report has been obtained from sources that QNBFS believes to be reliable, we have not independently verified such information and it may not be accurate or complete. QNBFS does not make any representations or warranties as to the accuracy and completeness of the information it may contain, and declines any liability in that respect. For reports dealing with Technical Analysis, expressed opinions and/or recommendations may be different or contrary to the opinions/recommendations of QNBFS Fundamental Research as a result of depending solely on the historical technical data (price and volume). QNBFS reserves the right to amend the views and opinions expressed in this publication at any time. It may also express viewpoints or make investment decisions that differ significantly from, or even contradict, the views and opinions included in this report. This report may not be reproduced in whole or in part without permission from QNBFS.