

Earnings Flash Note Aamal Company 1Q 2024

T TOTAL TEST



Aamal Company (AHCS)

- > Net profit increased by 7.5% YoY (-7.9% QoQ) to QR94mn in 1Q2024 due to higher sales and lower net finance costs.
- > Total revenue came higher by 6.2% YoY (+2.9% QoQ) to QR 543mn in 1Q2024.
- > Gross profit rose by 8.4% YoY to QR130mn (-6.7% QoQ) while the corresponding margin came to 24.0% in 1Q2024 (vs. 23.5% in 1Q2023).
- > Operating profit of QR85mn was up by 5.3% YoY (-4.8% QoQ) and margin came to 15.6% in 1Q2024 (vs. 15.8% in 1Q2023).

- > For 1Q2024, EPS came to QR0.015 vs. QR0.014 in 1Q2023.
- > As of 28th April 2024, the stock has decreased 8.3% YTD, outperforming the QSE index, which was down by 10.7% YTD.
- > The stock is currently trading at a TTM P/E multiple of 13.0x.

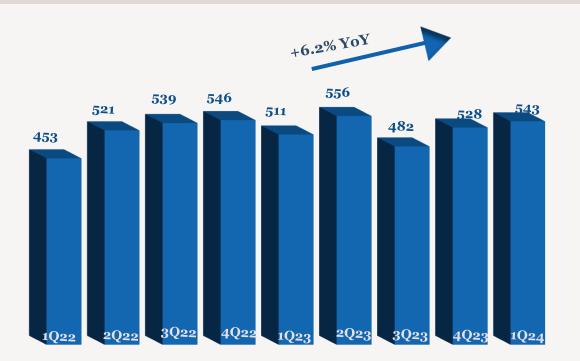
1Q 2024 Earnings Performance

	1Q2024	1Q2023	ҮоҮ	4Q2023	QoQ
Sales	543	511	6.2%	528	2.9%
Gross Profit	130	120	8.4%	140	-6.7%
Gross Margin %	24.0%	23.5%		26.5%	
Operating Profit	85	81	5.3%	89	-4.8%
Operating Margin %	15.6%	15.8%		16.9%	
Net Profit to Equity	94	87	7.5%	102	-7.9%
Net Margin %	17.3%	17.1%		19.3%	
EPS (QR)	0.015	0.014	7.5%	0.016	-7.9%

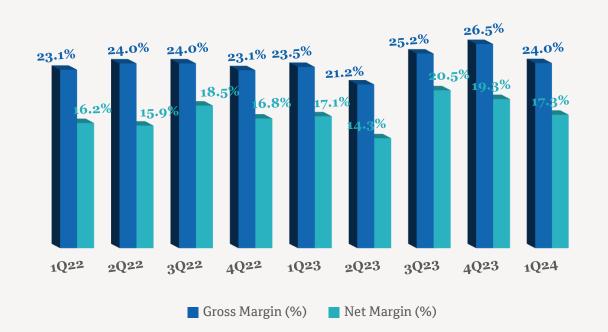
Note: Values are expressed in QR'mn unless explicitly stated



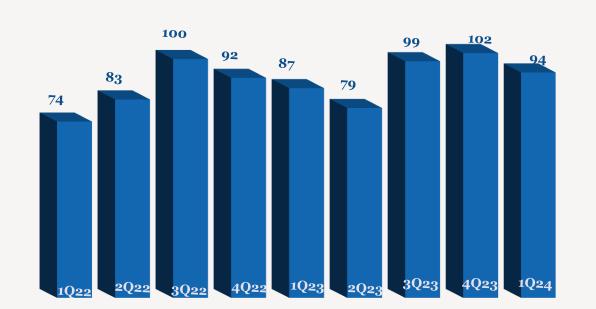




Quarterly Margin Trend



Quarterly Earnings Trend (QRmn)



EPS (QR) Trend



EPS



Contacts

QNB Financial Services Co. W.L.L. Contact Center: (+974)4476 6666 <u>info@qnbfs.com.qa</u> Doha, Qatar

Saugata Sarkar, CFA, CAIA Head of Research saugata.sarkar@qnbfs.com.qa

Shahan Keushgerian Senior Research Analyst <u>shahan.keushgerian@qnbfs.com.qa</u>

Phibion Makuwerere, CFA Senior Research Analyst phibion.makuwerere@qnbfs.com.qa

Roy Thomas Senior Research Analyst roy.thomas@qnbfs.com.qa

Dana Saif Al Sowaidi Research Analyst dana.alsowaidi@qnbfs.com.qa

Disclaimer and Copyright Notice: This publication has been prepared by QNB Financial Services Co. W.L.L. ("QNBFS") a wholly-owned subsidiary of Qatar National Bank (Q.P.S.C.). QNBFS is regulated by the Qatar Central Bank. This publication expresses the views and opinions of QNBFS at a given time only. It is not an offer, promotion or recommendation to buy or sell securities or other investments, nor is it intended to constitute legal, tax, accounting, or financial advice. QNBFS accepts no liability whatsoever for any direct or indirect losses arising from use of this report. Any investment decision should depend on the individual circumstances of the investor and be based on specifically engaged investment advice. We therefore strongly advise potential investors to seek independent professional advice before making any investment decision. Although the information in this report has been obtained from sources that QNBFS believes to be reliable, we have not independently verified such information and it may not be accurate or complete. QNBFS does not make any representations or warranties as to the accuracy and completeness of the information it may contain, and declines any liability in that respect. For reports dealing with Technical Analysis, expressed opinions and/or recommendations may be different or contrary to the opinions/recommendations of QNBFS Fundamental Research as a result of depending solely on the historical technical data (price and volume). QNBFS reserves the right to amend the views and opinions expressed in this publication at any time. It may also express viewpoints or make investment decisions that differ significantly from, or even contradict, the views and opinions included in this report. This report may not be reproduced in whole or in part without permission from QNBFS.

COPYRIGHT: No part of this document may be reproduced without the explicit written permission of QNBFS.